Ecophon Industry[™] Modus


A functional ceiling for optimal sound absorption in all types of industrial premises, where different sizes and installation methods are required. Ecophon Industry™ Modus can be installed in exposed grid systems or directly to the soffit with screw and washer. Industry™ Modus is available in three colors: white, black and grey. occur. These deviations do not have any impact on the functionality of the system.


Smaller aesthetical deviations between the tiles may



SYSTEM RANGE

20/100	Size, mm	1200x600	1200x1200	1200x1200
24	Direct	•	•	•
	T24	•	•	•
	Thickness	50	50	100
	Inst. Diagr.	M22, M23, M44, M444	M22, M23, M44, M444	M22, M23, M44, M444





Section of Industry Modus TAL system.



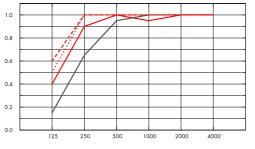
Industry Modus tile.

Acoustic

Sound Absorption:

Test results according to EN ISO 354. Classification according to EN ISO 11654.

 $lpha_{
m p}$, Practical sound absorption coefficient



- Industry Modus S 50 mm, 50 mm o.d.s.
- Industry Modus S 50 mm, 200 mm o.d.s.
- ···· Industry Modus S 100 mm, 100 mm o.d.s.
- --- Industry Modus S 100 mm, 200 mm o.d.s. o.d.s = overall depth of system

Frequency Hz

ТНК	o.d.s. mm		α _p , Pi	ractical soun	d absorption a	coefficient		α	Sound absorption class
mm	0.0.5. 11111	125 Hz	250 Hz	500 Hz	1000 Hz	2000 Hz	4000 Hz	. u. _w	Sound absorption class
50	50	0.15	0.65	0.95	1.00	1.00	1.00	0.95	A
50	200	0.40	0.90	1.00	0.95	1.00	1.00	1.00	A
100	100	0.50	1.00	1.00	1.00	1.00	1.00	1.00	A
100	200	0.60	1.00	1.00	1.00	1.00	1.00	1.00	A

THK mm	o.d.s. mm	NRC	SAA
50	50	0.90	0.93
100	100	1.10	1.07
100	200	1.10	1.07
100	400	1.05	1.03



Indoor Air Quality

Certificate / Label	
Eurofins Indoor Air Comfort®	IAC
French VOC	А
Finnish M1	•





Environmental Footprint

	kg CO2 equiv/m²
Industry Modus S 50mm	2,35
Industry Modus S 100mm	4,44

Life-cycle stages A1 to C4 from EPD, in conformity with ISO 14025 / EN 15804

Circularity



Minimum post-consumer recycled content (50 mm)	60%
Minimum post-consumer recycled content (100 mm)	63%
Recyclability	Fully recyclable

Fire safety

Country		Class	The glass wool core of the tiles is tested and classified as
Europe	EN 13501-1	A2-s1,d0	non-combustible according to EN ISO 1182.



Humidity Resistance

Class C, relative humidity 95% and 30°C, according to EN 13964:2014



Visual appearance

S White 190, nearest NCS colour sample S 0500-N, 80% light reflectance. S Grey 981, nearest NCS colour sample S 2502-Y, 45% light reflectance. S Black 970, nearest NCS colour sample S 8502-Y, 4% light reflectance. S Nature, 60% light reflectance. Slight colour differences can occur.



Cleanability

Weekly dusting and vacuum cleaning



Accessibility

The tiles are easily demountable. Minimum demounting depth according to installation diagrams.



Installation

Installed according to installation diagrams, installation guides and drawing aid. For information regarding minimum overall depth of system see quantity specification.



System weight

The weight of the system (including suspension grid) should be approximately 3-5 kg/m².



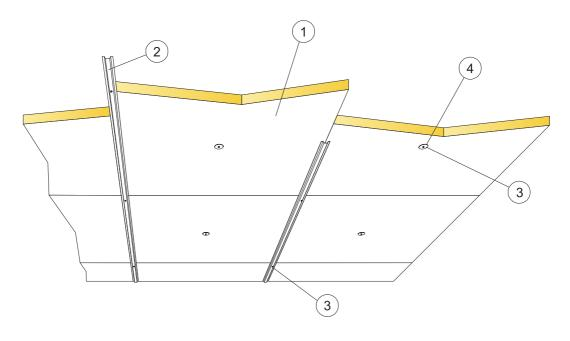
Mechanical properties

See table about Max live load and Min load bearing capacity and Functional demands, Mechanical properties at www.ecophon.com.



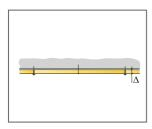
CE

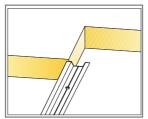
Ecophon ceiling systems are CE marked according to the European harmonized standard EN13964:2014. CE marked construction products are covered by a Declaration of Performance (DOP) which enables customers and users to easily compare performance of products available on the European market.



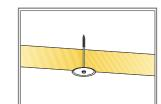
© Ecophon Group

Q L	JANTITY SPECIFICATION (EXCL. WASTAGE)	·	
		Size, mm	
		1200×600	1200×1200
	Industry Modus	1,4/m²	0,7/m²
	Connect Inline carrier, installed at 1200 mm centres	0,9m/m²	0,9m/m²
	Connect Screw (for light weight concrete, concrete or metal)	2,3/m²	1,6/m²
	Connect Washer	1,4/m²	0,7/m²
	Δ Min. overall depth of system: 50 or 100 mm	-	
	δ Min. demounting depth: The system is non-demountable		-



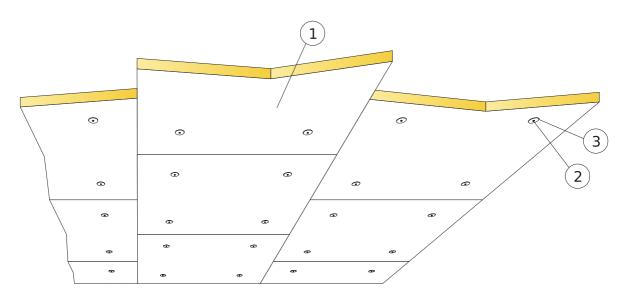


Profiles support tiles in one direction



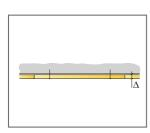
Screw and washer in centre of tiles

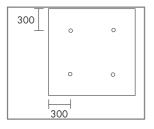


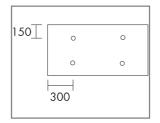


© Ecophon Group

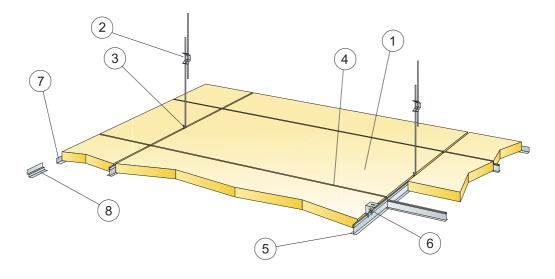
QL	JANTITY SPECIFICATION (EXCL. WASTAGE)		
		Size, mm	
		1200×600	1200×1200
	Industry Modus	1,4/m²	0,7/m²
	Connect Screw (for light weight concrete, concrete or metal)	5,6/m²	2,8/m²
	Connect Washer	5,6/m²	2,8/m²
	Δ Min. overall depth of system: 50 or 100 mm	-	
	δ Min. demounting depth: The system is non-demountable		-







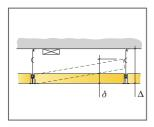
	Min load bearing capacity (N)
-	-
-	-
-	-
	load (N)

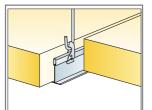


QUANTITY SPECIFICATION (EXCL. WASTAGE)

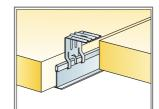
© Ecophon Group

	Size, mm	
	1200×600	1200×1200
Industry Modus	1,4/m²	0,7/m²
Connect Adjustable hanger, installed at 1200 mm centres (only 4-sided support)	0,7/m²	0,7/m²
Connect Hanger Clip (not to be used in swimming hall environments)	0,7/m²	0,7/m²
Connect T24 Cross tee, L=1200, installed at 1200 or 600 mm centres (only 4-sided support)	1,7m/m²	0,9m/m²
Connect T24 Main runner, installed at 1200 mm centres (only 4-sided support)	0,9m/m²	0,9m/m²
For direct installation: Connect Direct Bracket, installed at 1200 mm centres	0,7/m²	0,7/m²
Connect Angle trim, fixed at 300 mm centres	as required	as required
Connect Shadow-line trim, fixed at 300 mm centres	as required	as required
Δ Min. overall depth of system: 50, 80 or 100 mm with Direct fixing bracket. 100 mm with Adjustable hanger.		
δ Min. demounting depth: 150 mm for 50 mm thickness. 250 mm for 100 mm thickness.	-	



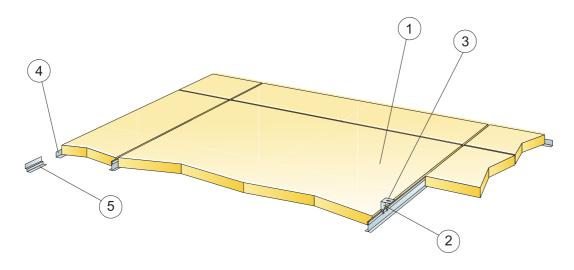


Suspension with adjustable hanger and clip



Suspension with direct bracket

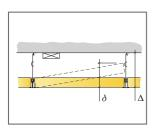
1200x600x50	40	1 (0
		160
1200x1200x50	40	160
1200x1200x100	40	160

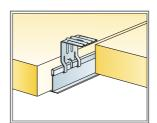


QUANTITY SPECIFICATION (EXCL. WASTAGE)

© Ecophon Group

		Size, mm	Size, mm	
		1200×600	1200×1200	
I	Industry Modus	1,4/m²	0,7/m²	
2	Connect T24 Main runner, installed at 1195 mm centres (only 2-sided support)	0,9m/m²	0,9m/m²	
3	For direct installation: Connect Direct Bracket, installed at 1200 mm centres	0,7/m²	0,7/m²	
L	Connect Angle trim, fixed at 300 mm centres	as required	as required	
5	Connect Shadow-line trim, fixed at 300 mm centres	as required	as required	
	Δ Min. overall depth of system: 50, 80 or 100 mm with Direct fixing bracket.			
	δ Min. demounting depth: The system is non-demountable			





Suspension with direct bracket

Size, mm	Max live load (N)	Min load bearing capacity (N)
1200x600x50	40	160
1200x1200x50	40	160
1200x1200x100	40	160