Ecophon Super GTM Plus A


Ecophon Super GTM Plus A has a robust grid system consisting of recessed profiles mounted directly to the soffit or a suspended grid system. For ceilings in sports halls or similar environments with a risk of high mechanical impact.



SYSTEM RANGE




Size, mm	1200x600
Special Fixing	
Thickness (THK)	40
Inst. Diagr.	M115, M527







Super G Plus A tile



Section of Super G Plus A system direct



Section of Super G Plus system suspended installation

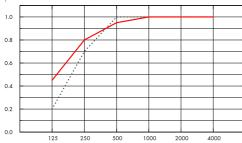
Acoustic



Sound Absorption:

Test results according to EN ISO 354. Classification according to EN ISO 11654, and the single value ratings for Noise Reduction Coefficient, NRC and Sound Absorption Average, SAA according to ASTM C 423.

 $lpha_{\scriptscriptstyle D}$, Practical sound absorption coefficient



Frequency Hz

- ···· Super G Plus A 40 mm, 40 mm o.d.s.
- Super G Plus A 40 mm, 200 mm o.d.s.
 o.d.s = overall depth of system

THK	o.d.s. mm	$lpha_{ m p}$, Practical sound absorption coefficient					α_{w}	Sound absorption class	
mm	O.G.3. IIIIII	125 Hz	250 Hz	500 Hz	1000 Hz	2000 Hz	4000 Hz	\sim	Sound absorption class
40	40	0.20	0.70	1.00	1.00	1.00	1.00	1.00	А
40	200	0.45	0.80	0.95	1.00	1.00	1.00	1.00	A

THK mm	o.d.s. mm	NRC	SAA
40	40	0.95	0.95
40	200	0.90	0.89
40	400	0.85	0.87

Indoor Air Quality

Certificate / Label	
Eurofins Indoor Air Comfort®	IAC
French VOC	Α
Finnish M1	•







000

Environmental Footprint

kg CO $_2$ equiv/m $_2$ Super G Plus A 7,73 Life-cycle stages A1 to C4 from EPD, in conformity with ISO $14025 \ / \ EN \ 15804$



Circularity

Minimum post-consumer recycled content	57%
Recyclability	Fully recyclable



Fire safety

Country		Class	The glass wool core of the tiles is tested and classified as
Europe	urope EN 13501-1		non-combustible according to EN ISO 1182.



Humidity Resistance

Class C, relative humidity 95% and 30°C, according to EN 13964:2014



Visual appearance

White 085. Nearest NCS colour sample: S 1002-Y. Light reflectance: 78%.



Cleanability

Daily dusting and vacuum cleaning. Weekly wet wiping.



Accessibility

The tiles are not demountable.



Installation

Installed according to installation diagrams, installation guides and drawing aid. (The tiles have to be installed according to the arrows on the back of the tile.)



System weight

The weight of the system (including suspension grid) should be 6 to 7.5 kg/m^2 (depending on installation method).



Mechanical properties

See table regarding the min- and max- load bearing capacities and functional demands.



Impact Resistance

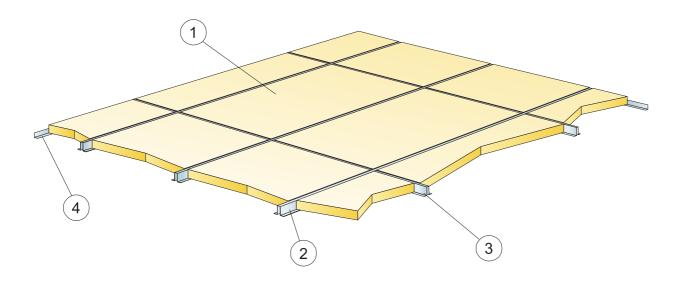


Tested and classified according to EN 13964 annex D and fulfill the demands corresponding to DIN 18032 part 3. Adding installations to the system might affect the systems impact resistance.



CE

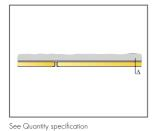
Ecophon ceiling systems are CE marked according to the European harmonized standard EN 13964:2014. CE marked construction products are covered by a Declaration of Performance (DOP) which enables customers and users to easily compare performance of products available on the European market.

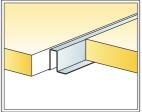


© Ecophon Group

QUANTITY SPECIFICATION (EXCL. WASTAGE)

	Size, mm 1200×600	
Super G Plus A	1,4/m²	
Connect Recessed profile Plus, L=3000 mm, installed at 600 mm centres, fixed at 600 mm centres	1,7m/m²	
Connect Recessed profile Plus, L=576 mm, installed at 1 200 mm centres	0,8m/m ²	
Connect Angle trim, fixed at 300 mm centres	as required	
Δ Min. overall depth of system: 42 mm	-	
δ Min. demounting depth: The system is not demountable	-	

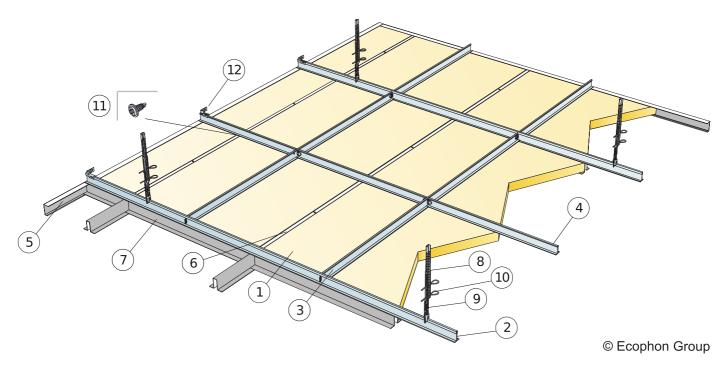




Size, mm Max live Min load bearing load (N) capacity (N)
1200x600x40 50 220

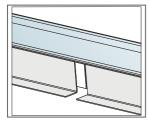
Installation with recessed profile

Live load/load bearing capacity

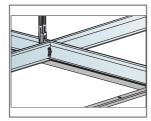


QUANTITY SPECIFICATION (EXCL. WASTAGE)

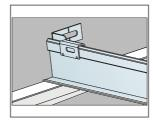
		Size, mm
		1200×600
1	Super G Plus A	1,4/m²
2	Connect T24 Main runner, installed at 600 mm centres	0,9m/m²
3	Connect T24 Cross Tee, L=1200 mm, installed at 600 mm centres	1,7m/m²
4	Connect T24 Cross Tee, L=600 mm	0,9m/m²
5	Connect Channel trim, fixed at 300 mm centres (h=44 mm)	as required
6	Connect Recessed profile Plus, L=3000 mm, installed at 600 mm centres, fixed at 600 mm centres	1,7m/m²
7	Connect Recessed profile Plus, L=576 mm, installed at 1200 mm centres	0,8m/m ²
8	Connect Nonius hanger upper, installed at 1200 mm centres	0,7/m²
9	Connect Nonius hanger lower, installed at 1200 mm centres	0,7/m²
10	Connect Split pin (2/hanger)	1,4/m²
11	Connect Installation screw P, installed at 400 mm centres	4,4/m²
12	Connect Wall Bracket for Main runners	1/second row of Main runner
	Δ Min. overall depth of system: Δ 270 mm	




Installation with recessed profile



Installation with recessed profile and C-profile



Connect C-profile plus with Connect Wall bracket plus



Live load/load bearing capacity