

Ecophon MasterTM Rigid A

Ecophon Master™ Rigid A has an exposed grid system. Each tile is secured in the grid by clips and is fully demountable. The surface is a reinforced sandwich construction. Used together with Ecophon Extra Bass, optimal acoustics are achieved.



SYSTEM RANGE



Size, mm	600x600	1200x600	XL 1600x600	XL 1800x600	XL 2000x600	XL 2400x600
Extra Bass	•	•				
T24	•	•	•	•	•	•
Thickness (THK)	20	20	20	20	20	20
Inst. Diagr.	M316EB	M316EB	M333	M333	M333	M333







Section of Master Rigid A system with



Master Rigid A system with Connect

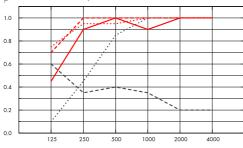
Acoustic



Sound Absorption:

Test results according to EN ISO 354. Classification according to EN ISO 11654.

$lpha_{\scriptscriptstyle D}$, Practical sound absorption coefficient



- ···· Master Rigid A 20 mm, 50 mm o.d.s.
- Master Rigid A 20 mm, 200 mm o.d.s.
- --- Master Rigid A 20 mm + Extra Bass 50 mm, 200 mm o.d.s.
- ···· Master Rigid A 20 mm + 2xExtra Bass 100 mm, 200 mm o.d.s.
- --- Master Rigid A gamma 20 mm, 200 mm o.d.s.

 $F_{\text{requency Hz}}$ o.d.s = overall depth of system

	THK	THK mm o.d.s. mm		α _p , Pra	ctical soun	d absorption	coefficient		. α,,,	Sound absorption class
mm	mm		125 Hz	250 Hz	500 Hz	1000 Hz	2000 Hz	4000 Hz	. a _w	Sound absorption class
-	20	50	0.10	0.45	0.85	1.00	1.00	1.00	0.75	С
-	20	200	0.45	0.90	1.00	0.90	1.00	1.00	1.00	А
+ Extra Bass	70	200	0.70	1.00	1.00	1.00	1.00	1.00	1.00	А
+ 2xExtra Bass,	120	200	0.75	0.95	0.95	1.00	1.00	1.00	1.00	А
gamma	20	200	0.60	0.35	0.40	0.35	0.20	0.20	0.30	D

THK mm	o.d.s. mm	NRC	SAA
20	50	0.80	0.83
20	200	0.95	0.93
70	200	1.00	1.00
20	200	0.35	0.33

Indoor Air Quality



Certificate / Label	
Eurofins Indoor Air Comfort®	IAC
French VOC	Α
Finnish M1	•







Environmental Footprint



	kg CO2 equiv/m²	Life-cycle stages A1 to C4 from EPD, in conformity with 14025 / EN 15804
Master Rigid A	2,95	14023 / LIN 13004

ISO



Circularity

Minimum post-consumer recycled content	46%
Recyclability	Fully recyclable



Fire safety

Country	ountry		The glass wool core of the tiles is tested and classified as
Europe	EN 13501-1	A2-s1,d0	non-combustible according to EN ISO 1182.



Humidity Resistance

Class C, relative humidity 95% and 30°C, according to EN 13964:2014



Visual appearance

White Frost, nearest NCS colour sample S 0500-N, 85% light reflectance. Gloss < 1.



Cleanability

Daily dusting and vacuum cleaning. Weekly wet wiping.



Accessibility



The tiles are secured in the grid, but demountable. Minimum demounting depth according to installation diagrams.



Installation

Installed according to installation diagrams, installation guides and drawing aid. For information regarding minimum overall depth of system see quantity specification.



System weight

The weight of the system (including suspension grid and Extra Bass) should be approximately 3,5 kg/m².



Mechanical properties

See table regarding the min- and max- load bearing capacities and functional demands.



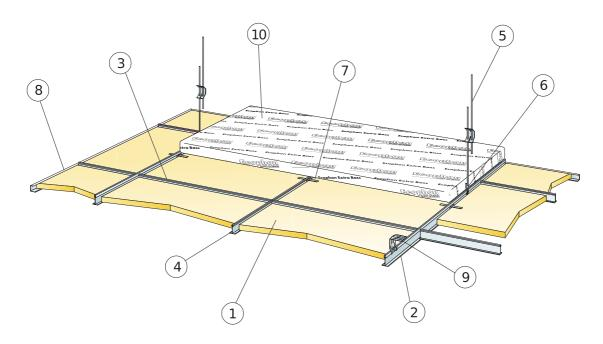
Impact Resistance





CE

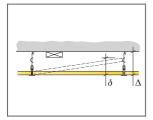
Ecophon ceiling systems are CE marked according to the European harmonized standard EN 13964:2014. CE marked construction products are covered by a Declaration of Performance (DOP) which enables customers and users to easily compare performance of products available on the European market.



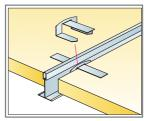
© Ecophon Group

QUANTITY SPECIFICATION (EXCL. WASTAGE)

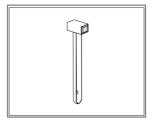
	Size, mm	
	600×600	1200×600
Master Rigid A	2,8/m²	1,4/m²
2 Connect T24 Main runner, installed at 1200 mm centres (max. distance from wall 600 mm, can be extended up to 1200 mm if no live load between Main runner and wall).	0,9m/m²	0,9m/m²
Connect T24 Cross tee, L=1200 mm, installed at 600 mm centres	1,7m/m²	1,7m/m²
Connect T24 Cross tee, L=600 mm	0,9m/m²	-
5 Connect Adjustable Hanger, installed at 1200 mm centres (max. distance from wall 600 mm)	0,7/m²	0,7/m²
Connect Hanger Clip (not to be used in swimming hall environments)	0,7/m²	0,7/m²
7 Connect Hold down clip A	2pcs/panel	2pcs/panel
3 Connect Channel trim, fixed at c300 mm (1200x1200, c200 mm)	as required	as required
For direct installation: Connect Direct bracket, installed at 1200 mm centres	0,7/m²	0,7/m²
O Extra Bass (1200x600x50 mm)	0,7/m²	0,7/m²
1 Connect Demounting tool	-	
Δ Min. overall depth of system: 100 mm	-	
δ Min. demounting depth: 120 mm (tiles without Extra Bass above)		
For luminaire integration in panels use Connect Bridging	-	







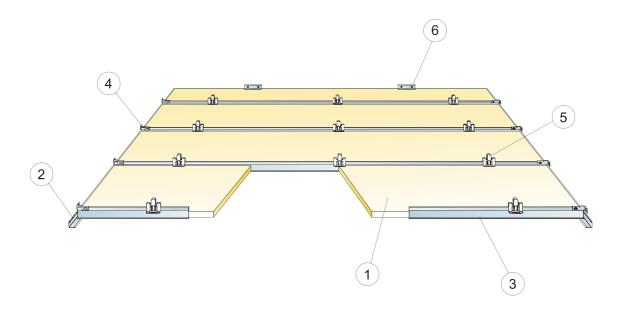
Connect Hold down clip A (patented)



Connect Demounting tool

Size, mm 600x600x20	Max live load (N) 50	Min load bearing capacity (N) 160
1200x600x20	50	160

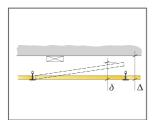
Live load/load bearing capacity



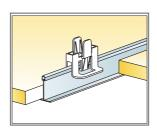
© Ecophon Group

QUANTITY SPECIFICATION (EXCL. WASTAGE)

	Size, mm			
	1600×600	1800×600	2000×600	2400×600
Master Rigid A XL	1,05/m²	0,95/m²	0,85/m²	0,7/m²
Connect Angle trim, fixed at 200 mm centres	as required	as required	as required	as required
Connect T24 Corridor profile, installed at 600 mm centres	1,05/m²	0,95/m²	0,85/m²	0,7/m²
Connect Wall bracket for T-profiles	2 for every row of	corridor profile		
Connect Hygiene clip 20	3,15/m² (3/tile)	2,8/m² (3/tile)	2,5/m² (3/tile)	2,1/m² (3/tile)
Connect Angle trim	as required	as required	as required	as required
Δ Min. overall depth of system: 150 mm		-	-	-
δ Min. demounting depth: 150 mm				-



See Quantity specification



Clip for keeping tiles in place

Size, mm	Max live load (N)	Min load bearing capacity (N)
1600x600x20	40	-
1800x600x20	20	-
2000x600x20	10	-
2400x600x20	0	-

Live load/load bearing capacity